Candidate Name	
Centre Number	

Candidate Number

### CAMBRIDGE INTERNATIONAL EXAMINATIONS Cambridge Ordinary Level

# 5090/22 BIOLOGY Paper 2 Theory

### May/June 2018 TIME: 1 hour 45 minutes

# SUITABLE FOR VISUALLY IMPAIRED CANDIDATES

Candidates answer on the Question Paper. No Additional Materials are required.

# **READ INSTRUCTIONS OVERLEAF**

DC (ST/CT) 163528

The whole of this paper is © UCLES 2018.

#### **READ THESE INSTRUCTIONS FIRST**

Write your Centre number, candidate number and name on all the work you hand in.

Write in dark blue or black pen.

You may use an HB pencil for any diagrams or graphs.

Do not use staples, paper clips, glue or correction fluid.

DO NOT WRITE IN ANY BARCODES.

**SECTION A** 

Answer <u>ALL</u> questions in this section.

Write your answers in the spaces provided on the Question Paper.

**SECTION B** 

Answer BOTH questions in this section.

Write your answers in the spaces provided on the Question Paper.

**SECTION C** 

**Answer EITHER question 8 OR question 9.** 

Write your answers in the spaces provided on the Question Paper.

You are advised to spend no longer than one hour on Section A.

Electronic calculators may be used.

You may lose marks if you do not show your working or if you do not use appropriate units.

At the end of the examination, fasten all your work securely together.

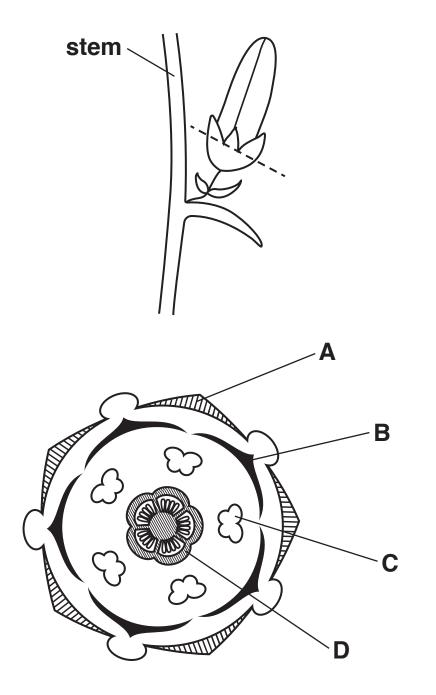
The number of marks is given in brackets [] at the end of each question or part question.

#### **SECTION A**

Answer ALL questions in this section.

Write your answers in the spaces provided.

1 The diagrams show the bud of an insect-pollinated flower and a magnified transverse section through the same flower bud. The transverse section was taken at the position shown by the dotted line.




(a) Complete the table to show the name of each of structures A to D and to state ONE function of each structure.

There are eight spaces to fill.

LETTER	NAME OF STRUCTURE	FUNCTION
Α		
В		
С		
D		

(b) The diagram shows an incomplete transverse section through the stem of this plant.



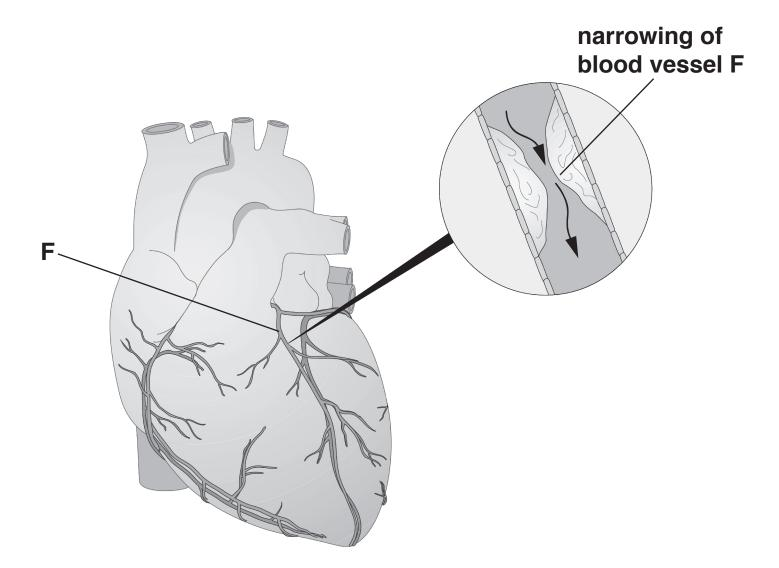
- (i) Complete the diagram by drawing and labelling the positions of each of the following tissues:
  - xylem,phloem. [2]
- (ii) State ONE function of xylem tissue.

[1]

[Total: 11]

2 The diagram shows the human heart.

The blood vessel labelled F may become narrowed as shown.



(a) (i) Name blood vessel F.

[1]

(ii) Name the disease caused by the narrowing of this blood vessel.

[1]

(iii) State THREE factors that may lead to the narrowing of this blood vessel.

1		_
2		_
3		_
	[3	

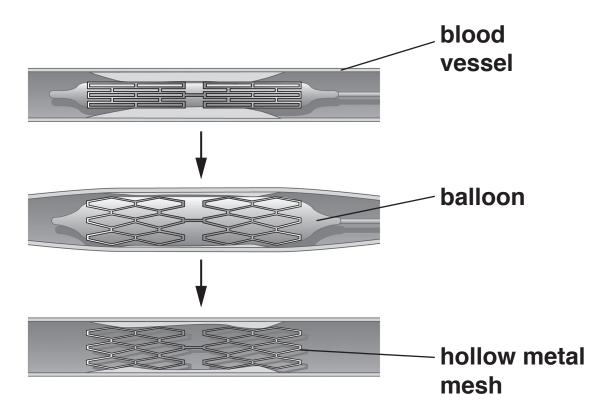
(iv) Suggest and explain how a person might be affected by the disease caused by the narrowing of blood vessel F.

#### [5]

(b) It is possible to treat the disease caused by the narrowing of blood vessel F, by carrying out an operation.

In the operation:

- a balloon surrounded by a metal mesh is inserted into the blood vessel and inflated,
- the balloon is then deflated and removed, leaving the metal mesh in place.



Suggest the purpose of each of the following:

inflating the balloon,

leaving the hollow metal mesh in the blood vessel.

[3]

[Total: 13]

# QUESTION 3 STARTS ON THE NEXT PAGE.

3 The table shows how the thickness of the lens of the eye changes when focussing on an object at different distances from the front of the eye.

DISTANCE FROM EYE/cm	THICKNESS OF LENS/mm
10	4.0
20	3.6
30	3.2
50	2.9
100	2.7
150	2.6
200	2.6

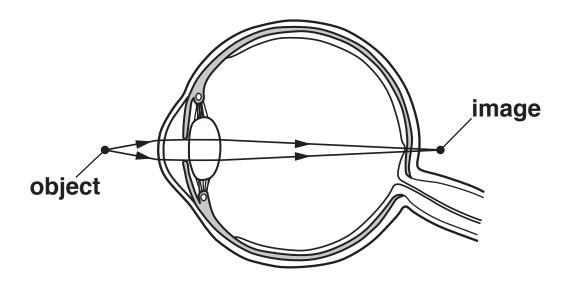
(a) (i) Describe the pattern shown by the data in the table.

[2]

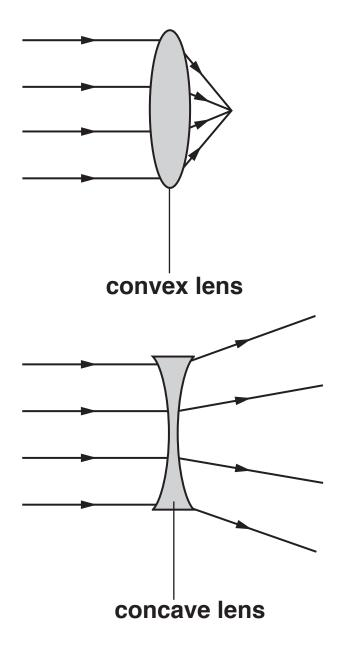
(ii) Explain how NAMED components of the eye change the thickness of the lens when focussing on an object as it moves further from the front of the eye.

[4]

(b) As a person becomes older, the lens of the eye becomes harder and less elastic. This results in the person seeing an image of a close object that is out of focus.



The diagram below shows how light is refracted by two types of artificial lens that may be used to manufacture spectacles (glasses).

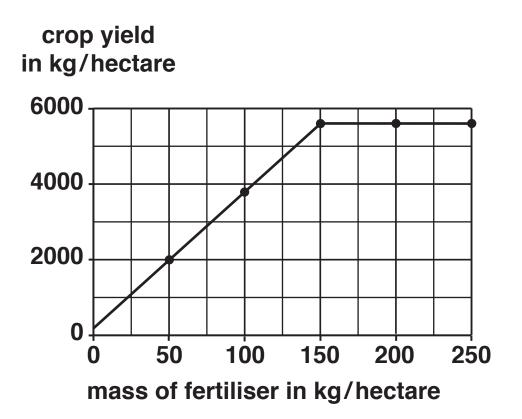


Suggest and explain which type of lens would be most suitable for this older person.

[3]

[Total: 9]

4 The graph shows the effect on crop yield (amount harvested) of using fertilisers that contain nitrogen.



(a) (i) Use the information in the graph to describe the effect on crop yield of using an increasing mass of fertiliser.

[3]

(ii) The nitrogen in the fertiliser is in the form of nitrates.

Describe how the nitrogen in the fertiliser is absorbed by crop plants and used to give an increased yield.



(iii) Suggest and explain why a farmer may decide to use a mass of fertiliser per hectare which is less than that needed for a maximum crop yield.

[3]

(b) Name ONE type of mineral ion, other than nitrate, that is required by a plant and state its importance to the plant.

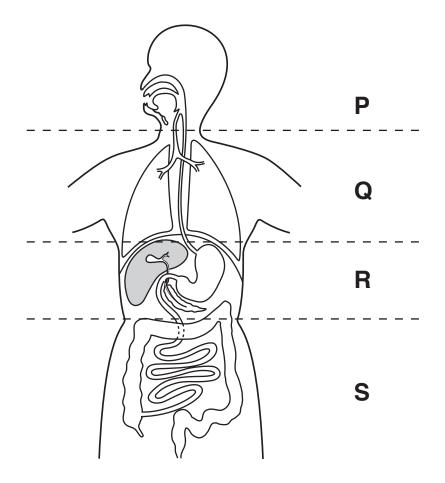
type of mineral ion _	
importance to plant_	

[2]

[Total: 11]

# QUESTION 5 STARTS ON THE NEXT PAGE.

5 The diagram shows a section through the human body divided into regions P, Q, R and S.



Complete the table below by matching the letters from the diagram to the statements in the table. There may be one or more than one letter for each statement.

CONTAINS AN ORGAN WHICH	REGION OR REGIONS
produces an acidic secretion	R
contains villi	
digests protein	
produces insulin	
contains bronchi	
secretes amylase	
ingests food	

[6]

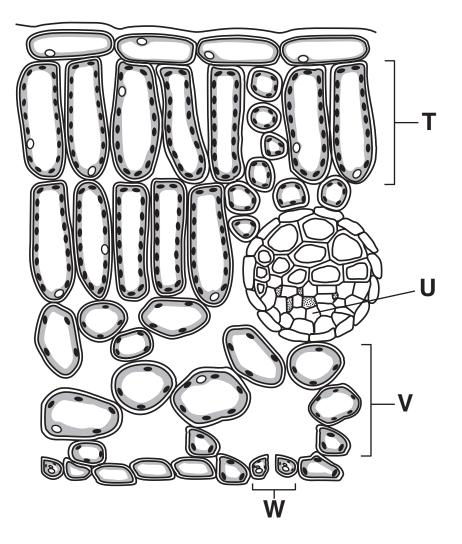
[Total: 6]

#### **SECTION B**

Answer BOTH questions in this section.

Write your answers in the spaces provided.

6 The diagram shows a magnified transverse section through a leaf.



# Name each of T, U, V and W and explain the importance of each in the process of photosynthesis.

Τ	
U	
V	
V	
W	
	[10]
	[Total: 10]

7 (a) Describe the cause of each of the following:

Down's syndrome,

[3]

(b) (i) Parents, one with blood group B and the other with blood group A, have a child with blood group O.

The parents decide to have another child.

Complete the genetic diagram to show the possible blood groups for the second child of these parents.

genotypes of parents	X	
gametes		
possible genotypes of child		 
possible blood groups of child		 [4]

(ii) State the probability of each of the following for the second child of these parents:

being the same sex as the first child

having the same blood group as the first child

[2]

(iii) Name the type of inheritance shown by the alleles that produce the blood group AB.

[1]

[Total: 10]

#### **SECTION C**

**Answer EITHER question 8 OR question 9.** 

Write your answers in the spaces provided.

8 (a) Outline the role of a NAMED TYPE of microorganism in the production of each of the following products:

yoghurt	
bread	
	[6]

(b) Describe how a NAMED TYPE of microorganism can be used to produce human insulin on a commercial scale.

[4]

# [Total: 10]

9 (a) Explain why most foods eaten by a human must be digested.

\_\_\_\_\_[4]

(b) Describe, with reference to the function(s) of NAMED substances produced, the importance of each of the following organs in the process of digestion:

ver	 	
ncreas		
	 	[
		<b>FT</b>
		[Total: 1

#### **BLANK PAGE**

#### **BLANK PAGE**

Permission to reproduce items where third-party owned material protected by copyright is included has been sought and cleared where possible. Every reasonable effort has been made by the publisher (UCLES) to trace copyright holders, but if any items requiring clearance have unwittingly been included, the publisher will be pleased to make amends at the earliest possible opportunity.

To avoid the issue of disclosure of answer-related information to candidates, all copyright acknowledgements are reproduced online in the Cambridge International Examinations Copyright Acknowledgements Booklet. This is produced for each series of examinations and is freely available to download at www.cie.org.uk after the live examination series.

Cambridge International Examinations is part of the Cambridge Assessment Group. Cambridge Assessment is the brand name of University of Cambridge Local Examinations Syndicate (UCLES), which is itself a department of the University of Cambridge.

